

2012-2016 : 2016-2020 National Team Engagement Comparative Report

Report Overview

National Teams Comparative Data Report Focusing on:

- International Engagement
- II. Team Performance
- III. Annual Breakdown of Data

Comparison Time Periods:

Period One: 10th October 2012 - 9th October 2016

Period Two: 10th October 2016 - 9th October 2020

Report supplements the National Team Engagement Documents.



Comparative Data Report Contents:										
Historical Achievements 2016-2020	Men's ProgrammeWomen's Programme									
International Engagement Totals	 Total Number of International Fixtures – Comparison Percentage Increase in International Fixtures International Fixtures – Annual Timeline International Engagement Comparison National Team Squads Engagement Comparisons 									
National Team Performance	Performance Review DataPerformance – Win Percentages									

Youth National Team Engagements

Annual Breakdown of Data

Beach Soccer

Appendix Data Sheets

2

3

4

5

6

Section

Performance Review Data
Performance - Win Percentages
Performance - Goal Charts
International Fixtures - Annual Timelines

• Annual Data – Performance Breakdown (Year by Year)

• Annual Data - Performance Breakdown - Goals

National Team Squad Annual Breakdowns

Annual Data – Engagement Breakdown

• Annual Data - Performance Breakdown

Comparative Review

Historical Achievements 2016-2020

- Men's Programme
- Women's Programme



Affiliated to FIFA, CONCACAF and CFU

<u>Historical Achievements - Men's Programme</u>

Year	Squad	MAJOR ACHIEVEMENTS
2017	Under-17 Boys	Martinique Invitational Tournament: Memorable 3-1 victory against powerhouse Haiti Awarded Team Fair Play Award Raushan Ritch and Jeremy Garrett named on Team of the Tournament
2017	Under-15 Boys	Soualiga Tournament CHAMPIONS -Guyana's first ever international tournament championship winning team.
2017	Under-15 Boys	Concacaf Championships - Technical Study Group – awarded high marks for GFF u15s for style of play
2018	Under-20 Men's	Participated in Concacaf Under-20 Championships (only other appearance in this tournament was in 1984). Memorable 2-0 victory against powerhouse El Salvador.
2019	Golden Jaguars (Senior Men's)	Concacaf GOLD CUP 2019 Qualification - First time ever in Guyana's history
2020	Under-20 Men's	Quality Performance in 2020 Concacaf Under-20 Championship Qualifying Finished 2 nd in Group A (3 Wins, 0 Draws, 1 Defeat = 9 points) The U20 Men's team performed with skill, composure and heart in the recent Concacaf U20 Qualifiers winning 3 out of their 4 matches, another historic achievement in Guyana's football history.
2020	Golden Jaguars (Senior Men's)	Concacaf GOLD CUP 2021 Qualification – Back to back qualifications



Affiliated to FIFA, CONCACAF and CFU

<u>Historical Achievements - Women's Programme</u>

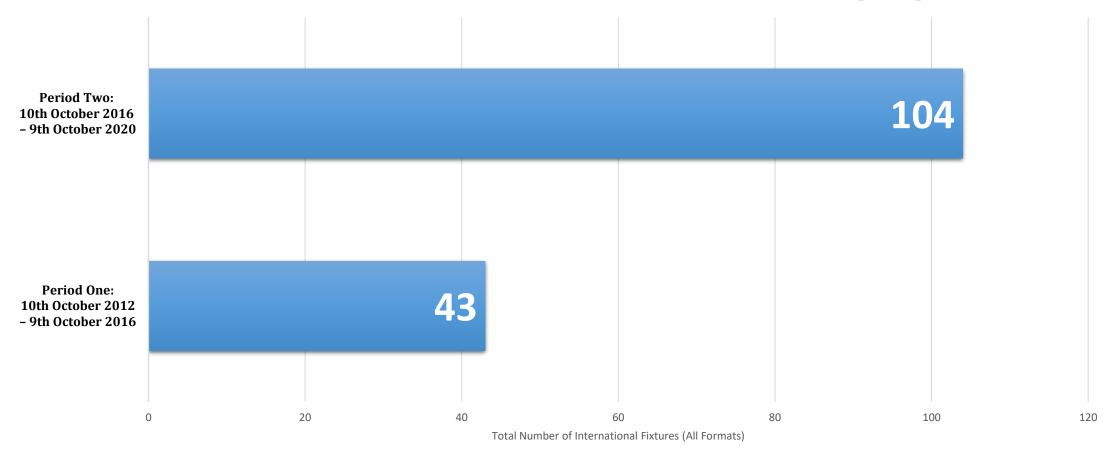
Year	Squad	MAJOR ACHIEVEMENTS
2017	Under-17 Girls	Host nation Concacaf Championship Qualifiers
2018	Lady Jaguars (Senior Women's)	FIFA ranking 83^{rd} (Target of FIFA Top 100), Concacaf ranking 8^{th} (Target of Concacaf Top 10), CFU ranking 4^{th} (Target of CFU Top 5)
2018	Lady Jaguars (Senior Women's)	Host nation for WWC Concacaf Qualifiers
2018	Under-15 Girls	Concacaf U-15 Championships – Guyana's first ever Under-15 National Team Squad
2019	Under-20 Women's	Excellent Performance in Concacaf Women's Under-20 Qualifying. Finished 1st in Group A (4 wins, 0 draws, 0 defeats = 12 points) earned Guyana's first ever qualification to the Concacaf Women's Under-20 Championships
2019	Under-17 Girls	Excellent Performance in Concacaf Women's Under-17 Qualifying. Finished 1 st in Group D (3 wins, 0 draws, 0 defeats = 9 points) earned Guyana's first ever qualification to the Concacaf Women's Under-17 Championships. This was an historical performance by the team, the first ever Guyanese U-17 girls' team to accomplish this feat. The team displayed positive attacking play resulting in first place in the group, winning 3 out of 3.
2020	Under-20 Women's	Reached the Quarter-Finals of the 2020 Concacaf Women's Under-20 Championship. The landmark success of the U20 Women's squad reaching the Quarter-Finals of the 2020 Concacaf Women's Under-20 Championship, a mere 2 games away from FIFA World Cup Qualification has proven to the football world that Guyana can compete and challenge the powerhouse nations within the Confederation. Despite being ranked the lowest team at the start of the tournament. Starting in qualifying in 2019 to the group stage, the squad won 6 straight games in a row - an unprecedented achievement in GFF Women's U-20 history.
2020	Under-20 Women's	International praise for GFF Women's Programme – 'Guyana reap rich rewards for investment' FIFA Link – https://www.fifa.com/womens-football/news/guyana-reap-rich-rewards-for-investment



International Engagement Totals

- Total Number of International Engagements
- Percentage Increase in International Engagements
- International Fixtures Annual Timeline
- International Engagement Comparison
- National Team Engagement Comparisons

Total Number of International Engagements:





Affiliated to FIFA, CONCACAF and CFU

Percentage Increase in Engagement:

Total International Fixtures

2012 - 2016 = **43 Fixtures**

2016 – 2020 = **104** Fixtures

% Increase of Engagement = 142%

Period One: 10th October 2012 - 9th October 2016

Period Two: 10th October 2016 - 9th October 2020

% Increase of International Engagement

Male Youth Teams: 344%

Female Youth Teams: 567%

Lady Jaguars: -14%

Golden Jaguars: 0%

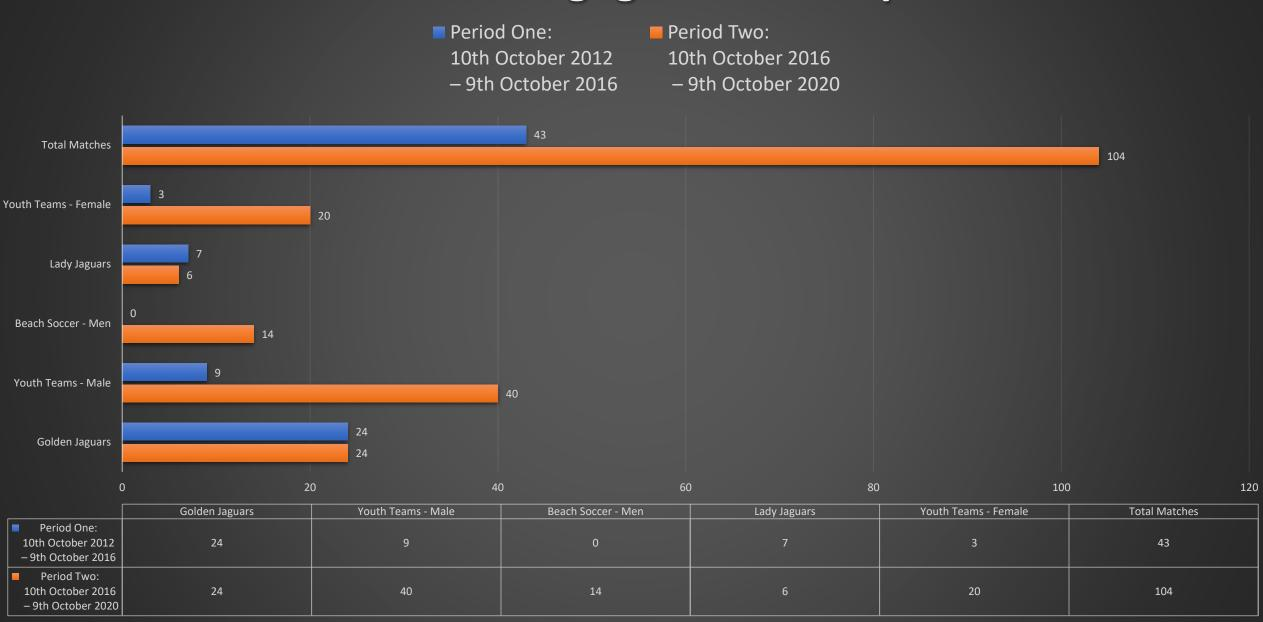


Affiliated to FIFA, CONCACAF and CFU

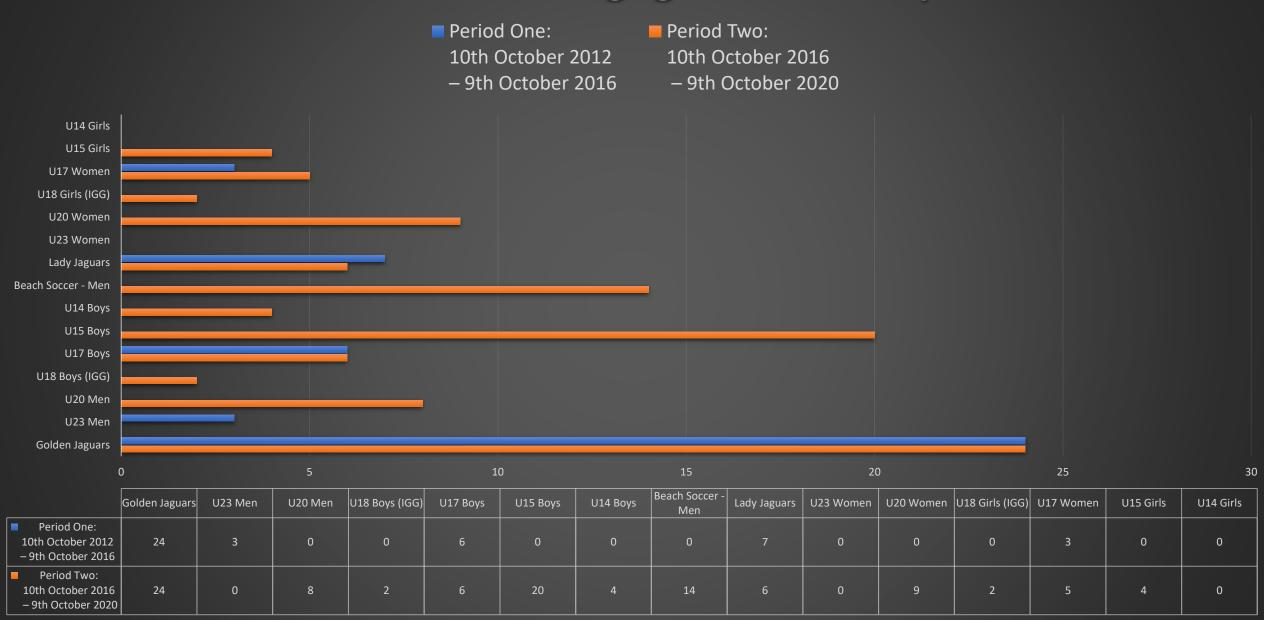
International Fixtures - Annual Timeline:



International Engagement Comparison



National Teams - Engagement Comparison



National Team Performance

(11v11)

- Performance Review Data
- Performance Win Percentages
- Performance Goal Charts



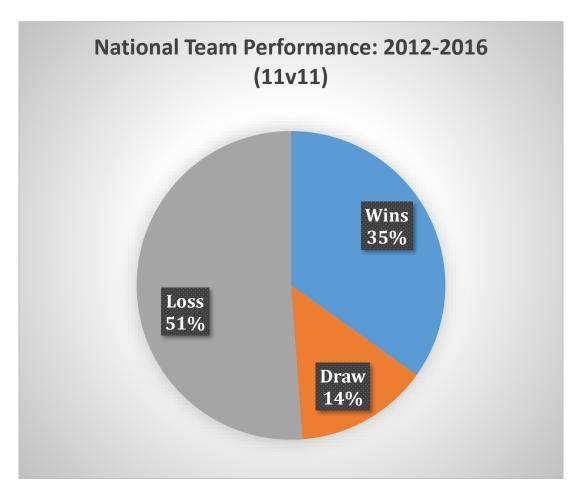
Performance Review Data

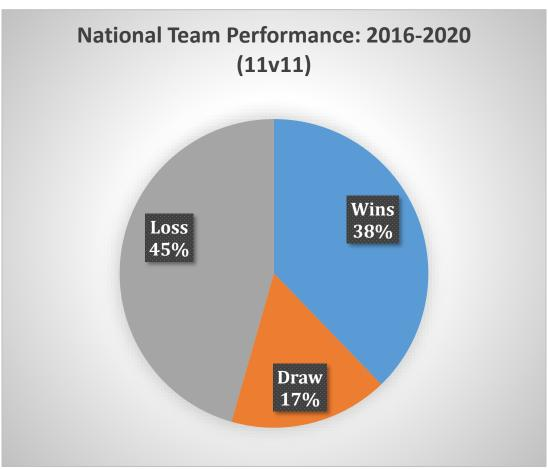
NATIONAL TEAM ENGAGEMENTS (11v11)

	2012-2016	2016-2020
Games	43	90
Wins	15	34
Draw	6	15
Loss	22	41
Goals For	72	149
Goals Against	118	158
Goal Difference	-46	-9
Win Percentage	35%	38%



Performance – Win Percentages

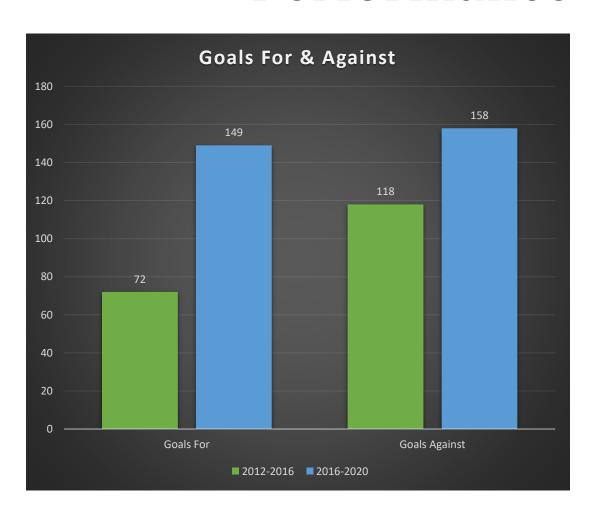






Affiliated to FIFA, CONCACAF and CFU

Performance - Goal Charts



National Team Engagements (11v11) Period 2012 - 2016 2016 - 2020 72 149 **Goals For** 158 **Goals Against** 118 -9 **Goal Difference** -46

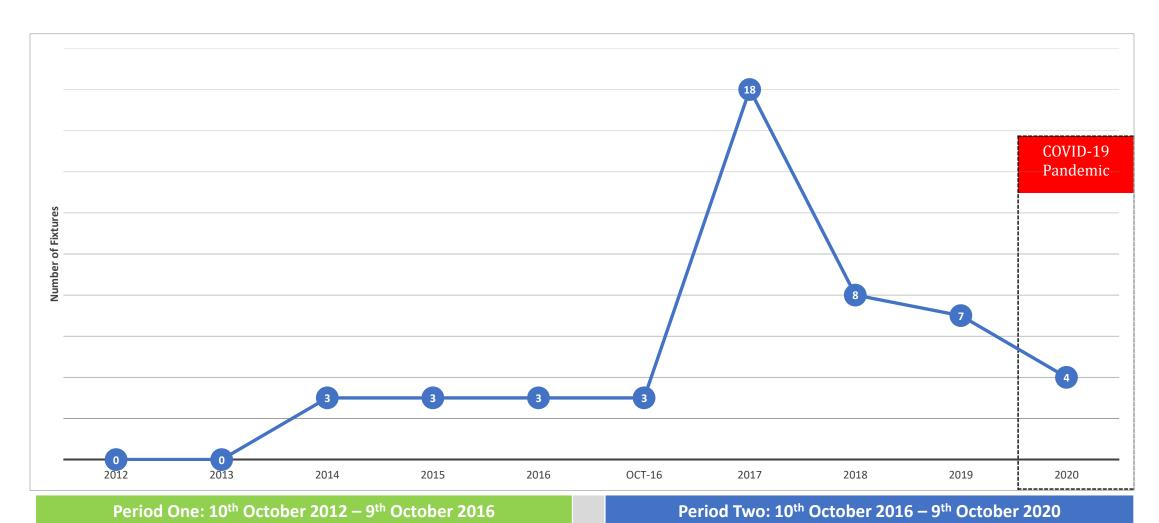
Youth National Team Engagements

- International Fixtures Annual Timeline (Female Youth Teams)
- International Fixtures Annual Timeline (Male Youth Teams)



Affiliated to FIFA, CONCACAF and CFU

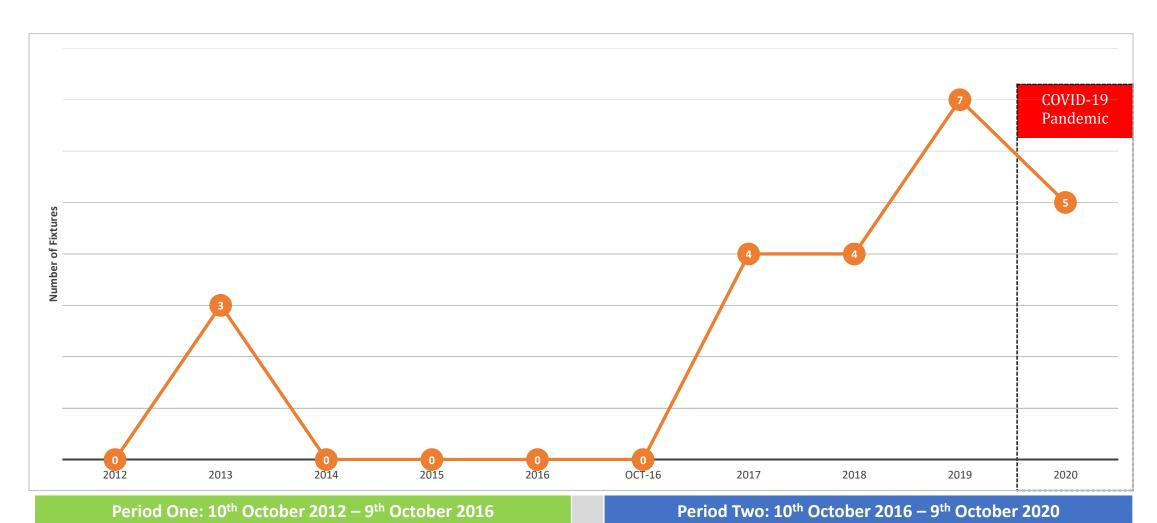
Male Youth Teams – Annual Timeline:





Affiliated to FIFA, CONCACAF and CFU

Female Youth Teams – Annual Timeline:





Annual Breakdown of Data

Annual Data – Engagement Breakdown

Annual Data - Performance Breakdown

Annual Data - Performance Breakdown (Year by Year)

Annual Data - Performance Breakdown - Goals



Affiliated to FIFA, CONCACAF and CFU

Annual Data – Engagement Breakdown

		Period	One:	
10 th	October	201 2 –	9th Octo	ber 2016

Squad	2012	2013	2014	2015	2016	Match Totals
Golden Jaguars	8	0	3	7	6	24
Youth Teams - Male	0	0	3	3	3	9
Beach Soccer	0	0	0	0	0	0
Lady Jaguars	0	0	0	4	3	7
Youth Teams - Female	0	3	0	0	0	3
Total Matches	8	3	6	14	12	43

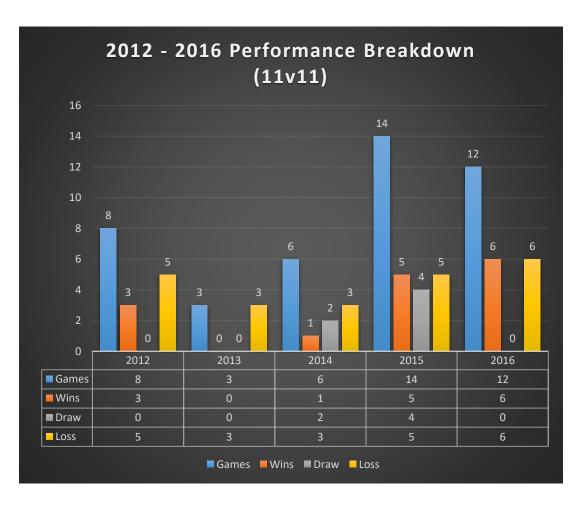
Period Two: 10th October 2016 - 9th October 2020

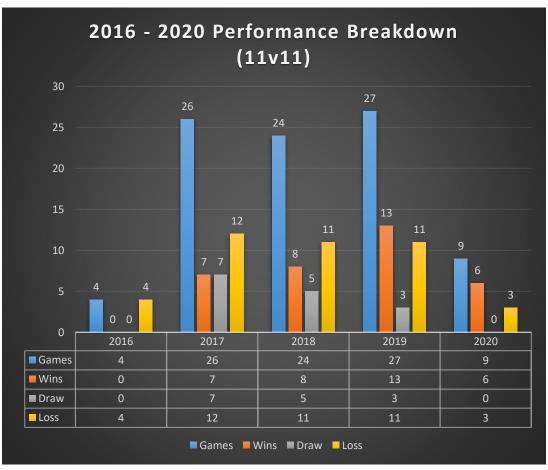
Squad	0ct- 16	2017	2018	2019	2020	Match Totals
Golden Jaguars	1	4	6	13	0	24
Youth Teams - Male	3	18	8	7	4	40
Beach Soccer	0	8	0	6	0	14
Lady Jaguars	0	0	6	0	0	6
Youth Teams - Female	0	4	4	7	5	20
Total Matches	4	34	24	33	9	104



Affiliated to FIFA, CONCACAF and CFU

Annual Data - Performance Breakdown



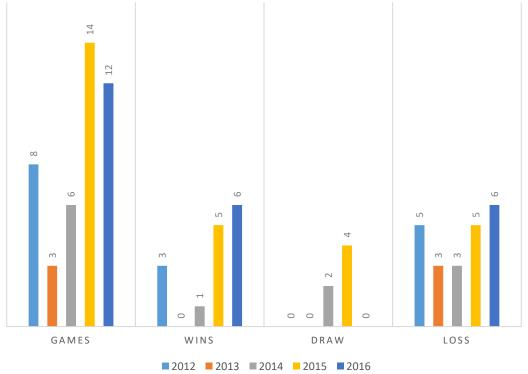




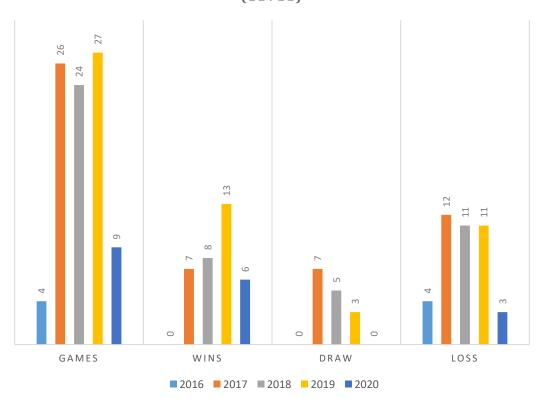
Affiliated to FIFA, CONCACAF and CFU

Annual Data – Performance Breakdown





PERIOD TWO: 10^{TH} OCTOBER 2016 - 9^{TH} OCTOBER 2020 (11V11)





Difference

GUYANA FOOTBALL FEDERATION INC.

Affiliated to FIFA, CONCACAF and CFU

Annual Data –Performance Breakdown (Year by Year)

	10 th Oc	ctober 2	eriod Or 012 - 9 ^{tl} (11v11)		r 2016	
	2012	2013	2014	2015	2016	TOTAL
Games	8	3	6	14	12	43
Wins	3	0	1	5	6	15
Draw	0	0	2	4	0	6
Loss	5	3	3	5	6	22
Goals For	11	0	4	31	26	72
Goals Against	21	40	10	21	26	118
Goal	-10	-40	-6	10	0	-46

	10 th Oc	ctober 2	eriod Tw 016 - 9 ^{tl} (11v11)		r 2020	
	2016	2017	2018	2019	2020	TOTAL
Games	4	26	24	27	9	90
Wins	0	7	8	13	6	34
Draw	0	7	5	3	0	15
Loss	4	12	11	11	3	41
Goals For	3	29	52	47	18	149
Goals Against	16	34	49	50	9	158
Goal Difference	-13	-5	3	-3	9	-9



Affiliated to FIFA, CONCACAF and CFU

Annual Data - Performance - Goals

Period One:

10th October 2012 - 9th October 2016



Period Two:

10th October 2016 - 9th October 2020





Affiliated to FIFA, CONCACAF and CFU

Beach Soccer

BEACH SO	OCCER - NATIONA ENGAGEMENTS	AL TEAM
	2012-2016	2016-2020
Games	0	14
Wins	0	4
Draw	0	1
Loss	0	9
Goals For	0	39
Goals Against	0	73
Goal Difference	0	-34
Win Percentage	0%	29%

Major Achievements:

2017

- First ever appearance in Concacaf Beach Soccer Championships
- Finished 3rd in Group D (1 Win, 2 Defeats = 3 points) Final Ranking 12th Place
- https://www.concacaf.com/en/beach-soccer/article/guyana-looks-to-make-history-at-cbsc

2017

• Jamal Haynes won the Scotiabank Young Player Award at the 2017 CONCACAF Beach Soccer Championships.

2019

- Concacaf Beach Soccer Championships
- Finished 3rd in Group D (1 Win, 2 Defeats = 3 points)



Appendix Data Sheets

National Team Squad Annual Breakdowns



Affiliated to FIFA, CONCACAF and CFU

National Team Squad Annual Breakdown

Period One: 10th October 2012 - 9th October 2016

Category			2	012					20	13					20	014					20	015				2016					
	Games	Win	Draw	Loss	Goals For	Goals Against	Games	Win	Draw	Loss	Goals For	Goals Against	Games	Win	Draw	Loss	Goals For	Goals Against	Games	Win	Draw	Loss	Goals For	Goals Against	Games	Win	Draw	Loss	Goals For	Goals Against	
SMNT	8	3	0	5	11	21	0	0	0	0	0	0	3	0	1	2	0	4	7	2	3	2	13	14	6	4	0	2	21	8	
U23 Men	0	0	0	0	0	0	0	0	0	0	0	0	0	0	0	0	0	0	3	1	0	2	7	4	0	0	0	0	0	0	
U20 Men	0	0	0	0	0	0	0	0	0	0	0	0	0	0	0	0	0	0	0	0	0	0	0	0	0	0	0	0	0	0	
U18 Boys (IGG)	0	0	0	0	0	0	0	0	0	0	0	0	0	0	0	0	0	0	0	0	0	0	0	0	0	0	0	0	0	0	
U17 Boys	0	0	0	0	0	0	0	0	0	0	0	0	3	1	1	1	4	6	0	0	0	0	0	0	3	1	0	2	2	7	
U15 Boys	0	0	0	0	0	0	0	0	0	0	0	0	0	0	0	0	0	0	0	0	0	0	0	0	0	0	0	0	0	0	
U14 Boys	0	0	0	0	0	0	0	0	0	0	0	0	0	0	0	0	0	0	0	0	0	0	0	0	0	0	0	0	0	0	
Beach Soccer - Mei	n 0	0	0	0	0	0	0	0	0	0	0	0	0	0	0	0	0	0	0	0	0	0	0	0	0	0	0	0	0	0	
SWNT	0	0	0	0	0	0	0	0	0	0	0	0	0	0	0	0	0	0	4	2	1	1	11	3	3	1	0	2	3	11	
U23 Women	0	0	0	0	0	0	0	0	0	0	0	0	0	0	0	0	0	0	0	0	0	0	0	0	0	0	0	0	0	0	
U20 Women	0	0	0	0	0	0	0	0	0	0	0	0	0	0	0	0	0	0	0	0	0	0	0	0	0	0	0	0	0	0	
u18 Girls (IGG)	0	0	0	0	0	0	0	0	0	0	0	0	0	0	0	0	0	0	0	0	0	0	0	0	0	0	0	0	0	0	
U17 Women	0	0	0	0	0	0	3	0	0	3	0	40	0	0	0	0	0	0	0	0	0	0	0	0	0	0	0	0	0	0	
U15 Girls	0	0	0	0	0	0	0	0	0	0	0	0	0	0	0	0	0	0	0	0	0	0	0	0	0	0	0	0	0	0	
U14 Girls	0	0	0	0	0	0	0	0	0	0	0	0	0	0	0	0	0	0	0	0	0	0	0	0	0	0	0	0	0	0	
TOTALS:	8	3	0	5	11	21	3	0	0	3	0	40	6	1	2	3	4	10	14	5	4	5	31	21	12	6	0	6	26	26	

Period Two: 10th October 2016 - 9th October 2020

Category			2	016					20	17					20)18					20	19				2020					
	Games	Win	Draw	Loss	Goals For	Goals Against	Games	Win	Draw	Loss	Goals For	Goals Against	Games	Win	Draw	Loss	Goals For	Goals Against	Games	Win	Draw	Loss	Goals For	Goals Against	Games	Win	Draw	Loss	Goals For	Goals Against	
SMNT	1	0	0	1	2	4	4	0	2	2	2	4	6	2	1	3	15	9	13	4	2	7	19	27	0	0	0	0	0	0	
U23 Men	0	0	0	0	0	0	0	0	0	0	0	0	0	0	0	0	0	0	0	0	0	0	0	0	0	0	0	0	0	0	
U20 Men	0	0	0	0	0	0	0	0	0	0	0	0	4	1	0	3	7	11	0	0	0	0	0	0	4	3	0	1	11	1	
U18 Boys (IGG)	0	0	0	0	0	0	2	0	1	1	1	2	0	0	0	0	0	0	0	0	0	0	0	0	0	0	0	0	0	0	
U17 Boys	0	0	0	0	0	0	3	1	0	2	4	4	0	0	0	0	0	0	3	0	0	3	0	13	0	0	0	0	0	0	
U15 Boys	3	0	0	3	1	12	13	6	4	3	20	7	0	0	0	0	0	0	4	2	1	1	8	5	0	0	0	0	0	0	
U14 Boys	0	0	0	0	0	0	0	0	0	0	0	0	4	2	0	2	9	14	0	0	0	0	0	0	0	0	0	0	0	0	
Beach Soccer - Men	0	0	0	0	0	0	8	3	0	5	23	33	0	0	0	0	0	0	6	1	1	4	16	40	0	0	0	0	0	0	
SWNT	0	0	0	0	0	0	0	0	0	0	0	0	6	1	4	1	11	8	0	0	0	0	0	0	0	0	0	0	0	0	
U23 Women	0	0	0	0	0	0	0	0	0	0	0	0	0	0	0	0	0	0	0	0	0	0	0	0	0	0	0	0	0	0	
U20 Women	0	0	0	0	0	0	0	0	0	0	0	0	0	0	0	0	0	0	4	4	0	0	9	1	5	3	0	2	7	8	
U18 Girls (IGG)	0	0	0	0	0	0	2	0	0	2	1	4	0	0	0	0	0	0	0	0	0	0	0	0	0	0	0	0	0	0	
U17 Women	0	0	0	0	0	0	2	0	0	2	1	13	0	0	0	0	0	0	3	3	0	0	11	4	0	0	0	0	0	0	
U15 Girls	0	0	0	0	0	0	0	0	0	0	0	0	4	2	0	2	10	7	0	0	0	0	0	0	0	0	0	0	0	0	
U14 Girls	0	0	0	0	0	0	0	0	0	0	0	0	0	0	0	0	0	0	0	0	0	0	0	0	0	0	0	0	0	0	
TOTALS:	4	0	0	4	3	16	34	10	7	17	52	67	24	8	5	11	52	49	33	14	4	15	63	90	9	6	0	3	18	9	



Affiliated to FIFA, CONCACAF and CFU

Annual Breakdown - Category

Period One: 10th October 2012 - 9th October 2016

Category	Oct-12							2013						2014							2	2015			2016					
	Games	Win	Draw	Loss	Goals For	Goals Against	Games	Win	Draw	Loss	Goals For	Goals Against	Games	Win	Draw		Goals For	Goals Against	Games	Win	Draw	Loss	Goals For	Goals Against	Games	Win	Draw	Loss	1	Goals Against
Golden Jaguars	8	3	0	5	11	21	0	0	0	0	0	0	3	0	1	2	0	4	7	2	3	2	13	14	6	4	0	2	21	8
Lady Jaguars	0	0	0	0	0	0	0	0	0	0	0	0	0	0	0	0	0	0	4	2	1	1	11	3	3	1	0	2	3	11
Youth Team - Boys	0	0	0	0	0	0	0	0	0	0	0	0	3	1	1	1	4	6	3	1	0	2	7	4	3	1	0	2	2	7
Youth Team - Girls	0	0	0	0	0	0	3	0	0	3	0	40	0	0	0	0	0	0	0	0	0	0	0	0	0	0	0	0	0	0
Beach Soccer - Men	0	0	0	0	0	0	0	0	0	0	0	0	0	0	0	0	0	0	0	0	0	0	0	0	0	0	0	0	0	0
TOTALS:	8	3	0	5	11	21	3	0	0	3	0	40	6	1	2	3	4	10	14	5	4	5	31	21	12	6	0	6	26	26

Period Two: 10th October 2016 - 9th October 2020

Category			C	ct-16			2017						2018							2019							2020					
					Goals	Goals					Goals For	Goals					Goals	Goals					Goals	Goals					Goals	Goals		
	Games	Win	Draw	Loss	For	Against	Games	Win	Draw	Loss	dodis i oi A	Against	Games	Win	Draw 1	Loss	For	Against	Games	Win	Draw	Loss	For	Against	Games	Win	Draw	Loss	For	Against		
Golden Jaguars	1	0	0	1	2	4	4	0	2	2	2	4	6	2	1	3	15	9	13	4	2	7	19	27	0	0	0	0	0	0		
Lady Jaguars	0	0	0	0	0	0	0	0	0	0	0	0	6	1	4	1	11	8	0	0	0	0	0	0	0	0	0	0	0	0		
Youth Team - Boys	3	0	0	3	1	12	18	7	5	6	25	13	8	3	0	5	16	25	7	2	1	4	8	18	4	3	0	1	11	1		
Youth Team - Girls	0	0	0	0	0	0	4	0	0	4	2	17	4	2	0	2	10	7	7	7	0	0	20	5	5	3	0	2	7	8		
Beach Soccer - Men	0	0	0	0	0	0	8	3	0	5	23	33	0	0	0	0	0	0	6	1	1	4	16	40	0	0	0	0	0	0		
TOTALS:	4	0	0	4	3	16	34	10	7	17	52	67	24	8	5	11	52	49	33	14	4	15	63	90	9	6	0	3	18	9		

MISSION: GUYANA QUALIFYING FOR 2026 FIFA WORLD CUP

