

# 2011-2015 : 2016-2020 National Team Engagement Comparative Report

#### Report Overview

National Teams Comparative Data Report Focusing on:

- International Engagement
- II. Team Performance
- III. Annual Breakdown of Data

Comparison Time Periods:

Period One: **2011 - 2015** 

Period Two: 2016 - 2020



ONE TEAM ONE DREAM

Report supplements the National Team Engagement Documents.

Compara	tive Data Report Contents:
Historical Achievements 2016-2020	<ul><li>Men's Programme</li><li>Women's Programme</li></ul>
International Engagement Totals	<ul> <li>Total Number of International Fixtures – Comparison</li> <li>Percentage Increase in International Fixtures</li> <li>International Fixtures – Annual Timeline</li> <li>International Engagement Comparison</li> <li>National Team Squads Engagement Comparisons</li> </ul>
National Team Performance	<ul><li>Performance Review Data</li><li>Performance – Win Percentages</li></ul>

**Youth National Team Engagements** 

**Annual Breakdown of Data** 

**Beach Soccer** 

**Appendix Data Sheets** 

2

3

4

5

6

**Section** 

Performance Review Data
Performance - Win Percentages
Performance - Goal Charts
International Fixtures - Annual Timelines

• Annual Data – Performance Breakdown (Year by Year)

• Annual Data - Performance Breakdown - Goals

National Team Squad Annual Breakdowns

Annual Data – Engagement Breakdown

• Annual Data - Performance Breakdown

Comparative Review

# Historical Achievements 2016-2020

- Men's Programme
- Women's Programme



Affiliated to FIFA, CONCACAF and CFU

#### <u>Historical Achievements - Men's Programme</u>

Year	Squad	MAJOR ACHIEVEMENTS
2017	Under-17 Boys	Martinique Invitational Tournament: Memorable 3-1 victory against powerhouse Haiti Awarded Team Fair Play Award Raushan Ritch and Jeremy Garrett named on Team of the Tournament
2017	<b>Under-15 Boys</b>	Soualiga Tournament CHAMPIONS -Guyana's first ever international tournament championship winning team.
2017	Under-15 Boys	Concacaf Championships - Technical Study Group – awarded high marks for GFF u15s for style of play
2018	Under-20 Men's	Participated in Concacaf Under-20 Championships (only other appearance in this tournament was in 1984). Memorable 2-0 victory against powerhouse El Salvador.
2019	Golden Jaguars (Senior Men's)	Concacaf GOLD CUP 2019 Qualification - First time ever in Guyana's history
2020	Under-20 Men's	Quality Performance in 2020 Concacaf Under-20 Championship Qualifying Finished 2 <sup>nd</sup> in Group A (3 Wins, 0 Draws, 1 Defeat = 9 points) The U20 Men's team performed with skill, composure and heart in the recent Concacaf U20 Qualifiers winning 3 out of their 4 matches, another historic achievement in Guyana's football history.
2020	Golden Jaguars (Senior Men's)	Concacaf GOLD CUP 2021 Qualification – Back to back qualifications



Affiliated to FIFA, CONCACAF and CFU

#### <u>Historical Achievements - Women's Programme</u>

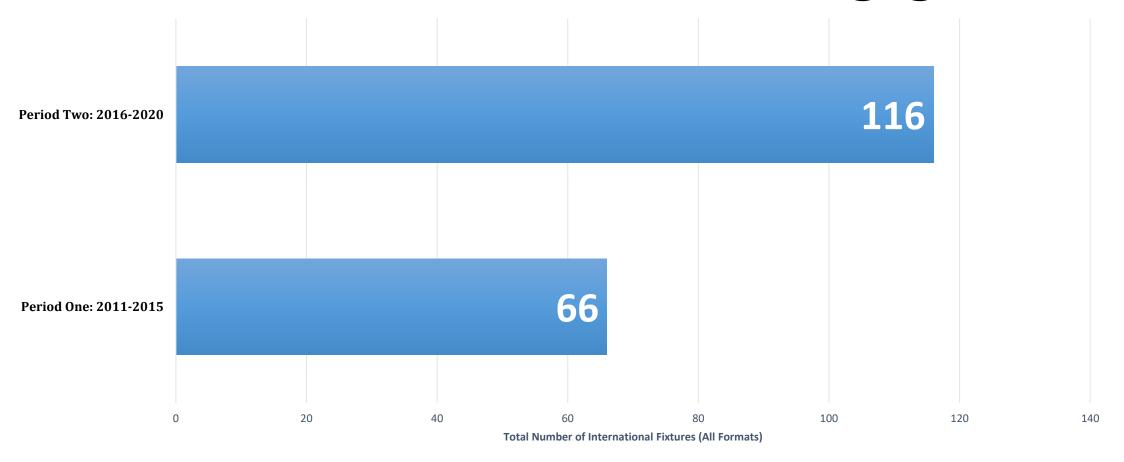
Year	Squad	MAJOR ACHIEVEMENTS
2017	Under-17 Girls	Host nation Concacaf Championship Qualifiers
2018	Lady Jaguars (Senior Women's)	FIFA ranking $83^{rd}$ (Target of FIFA Top 100), Concacaf ranking $8^{th}$ (Target of Concacaf Top 10), CFU ranking $4^{th}$ (Target of CFU Top 5)
2018	Lady Jaguars (Senior Women's)	Host nation for WWC Concacaf Qualifiers
2018	Under-15 Girls	Concacaf U-15 Championships – Guyana's first ever Under-15 National Team Squad
2019	Under-20 Women's	Excellent Performance in Concacaf Women's Under-20 Qualifying. Finished 1st in Group A (4 wins, 0 draws, 0 defeats = 12 points) earned Guyana's first ever qualification to the Concacaf Women's Under-20 Championships
2019	Under-17 Girls	Excellent Performance in Concacaf Women's Under-17 Qualifying. Finished 1 <sup>st</sup> in Group D (3 wins, 0 draws, 0 defeats = 9 points) earned Guyana's first ever qualification to the Concacaf Women's Under-17 Championships.  This was an historical performance by the team, the first ever Guyanese U-17 girls' team to accomplish this feat. The team displayed positive attacking play resulting in first place in the group, winning 3 out of 3.
2020	Under-20 Women's	Reached the Quarter-Finals of the 2020 Concacaf Women's Under-20 Championship.  The landmark success of the U20 Women's squad reaching the Quarter-Finals of the 2020 Concacaf Women's Under-20 Championship, a mere 2 games away from FIFA World Cup Qualification has proven to the football world that Guyana can compete and challenge the powerhouse nations within the Confederation. Despite being ranked the lowest team at the start of the tournament. Starting in qualifying in 2019 to the group stage, the squad won 6 straight games in a row - an unprecedented achievement in GFF Women's U-20 history.
2020	Under-20 Women's	International praise for GFF Women's Programme – 'Guyana reap rich rewards for investment' FIFA Link – <a href="https://www.fifa.com/womens-football/news/guyana-reap-rich-rewards-for-investment">https://www.fifa.com/womens-football/news/guyana-reap-rich-rewards-for-investment</a>



# International Engagement Totals

- Total Number of International Engagements
- Percentage Increase in International Engagements
- International Fixtures Annual Timeline
- International Engagement Comparison
- National Team Engagement Comparisons

# Total Number of International Engagements:





Affiliated to FIFA, CONCACAF and CFU

## Percentage Increase in Engagement:

#### **Total International Fixtures**

2012 - 2016 = **66** Fixtures

2016 – 2020 = **116** Fixtures

% Increase of Engagement = 76%

Period One: 2011 - 2015

Period Two: 2016 - 2020

% Increase of International Engagement Male Youth Teams: 207%

Female Youth Teams: 300%

Lady Jaguars: 125%

Golden Jaguars: -30%

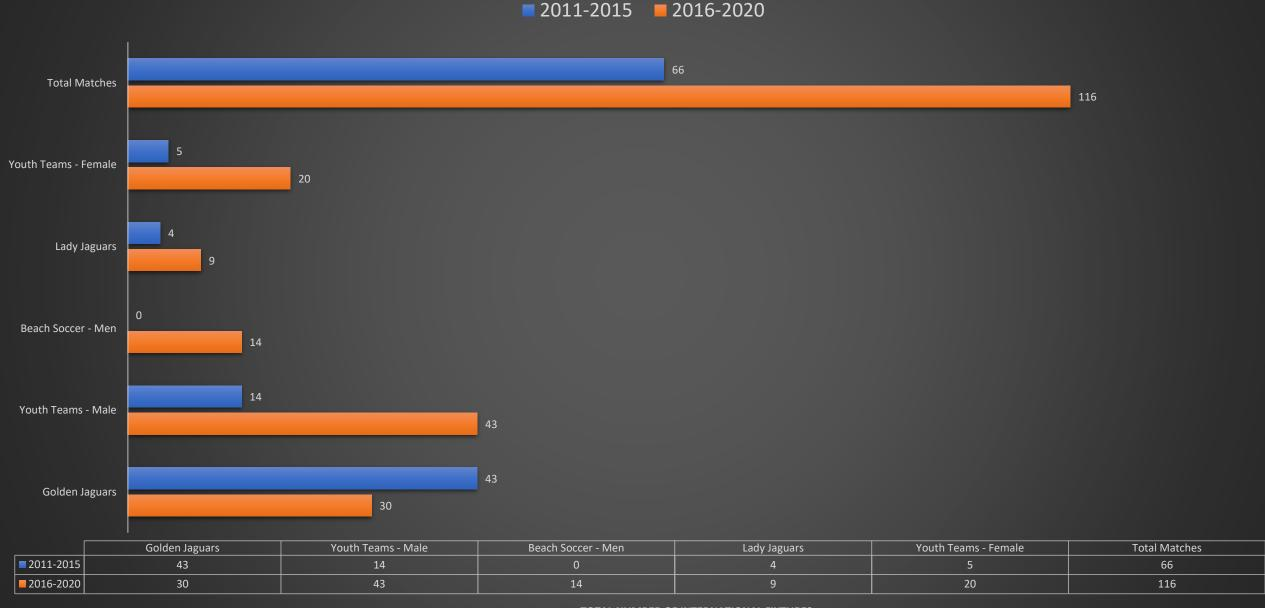


Affiliated to FIFA, CONCACAF and CFU

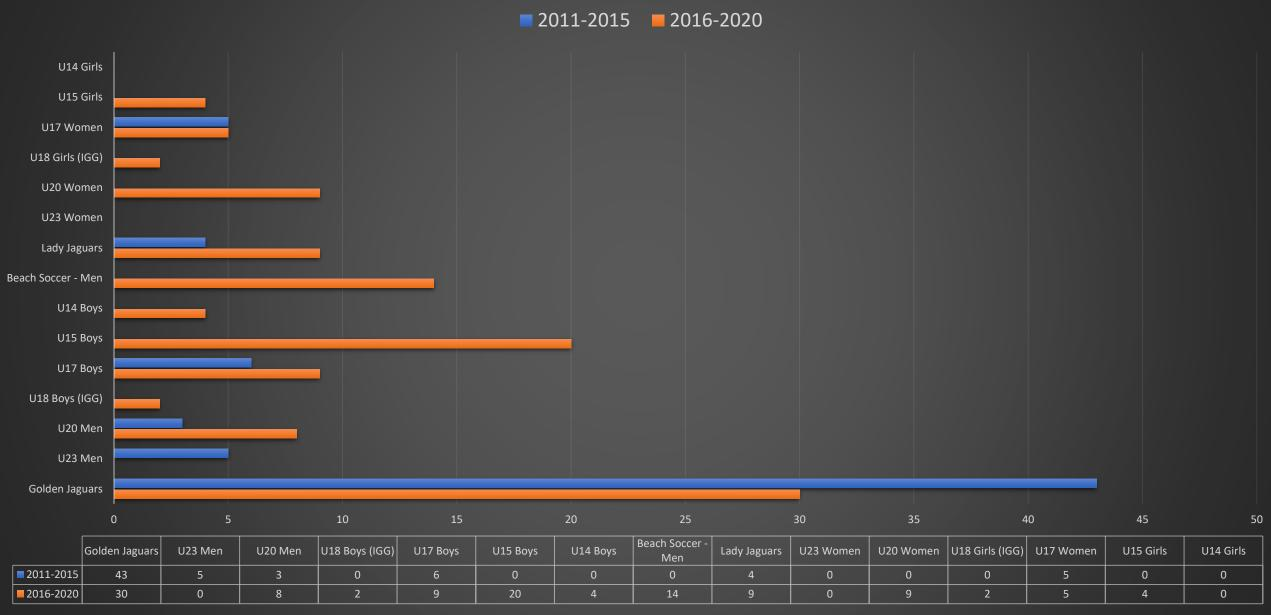
#### International Fixtures – Annual Timeline:



### International Engagement Comparison



#### National Teams - Engagement Comparison



# **National Team Performance**

(11v11)

- Performance Review Data
- Performance Win Percentages
- Performance Goal Charts



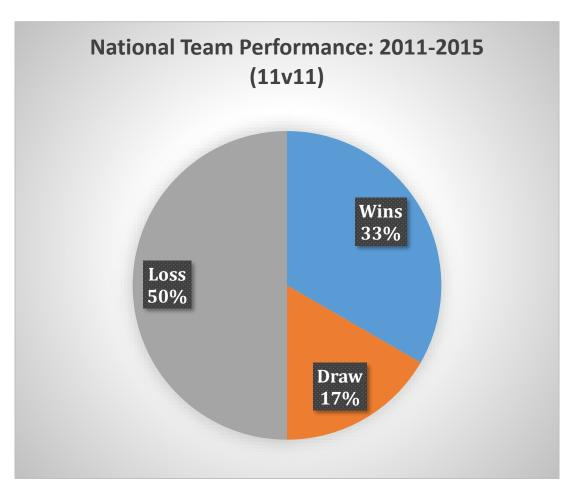
#### Performance Review Data

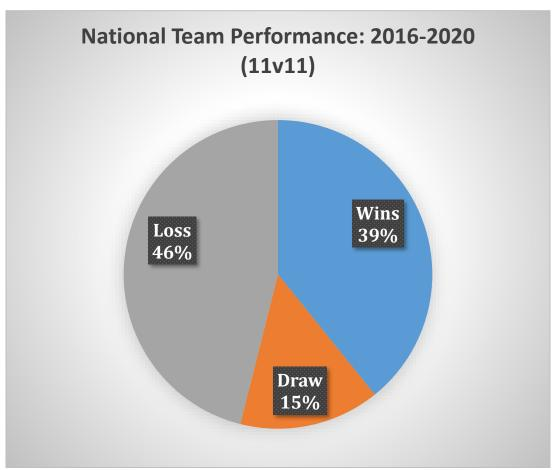
# NATIONAL TEAM ENGAGEMENTS (11v11)

	2011-2015	2016-2020
Games	66	102
Wins	22	40
Draw	11	15
Loss	33	47
<b>Goals For</b>	97	175
<b>Goals Against</b>	147	184
<b>Goal Difference</b>	-50	-9
Win Percentage	33%	39%



# Performance – Win Percentages

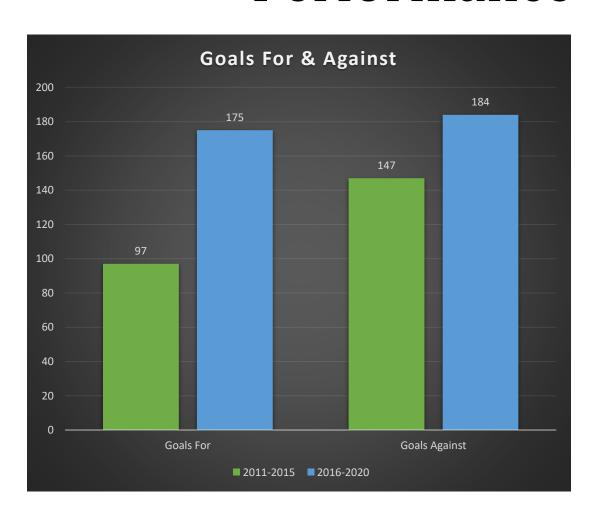






Affiliated to FIFA, CONCACAF and CFU

#### Performance - Goal Charts



#### **National Team Engagements (11v11)** Period 2011 - 2015 2016 - 2020 97 **Goals For** 175 184 **Goals Against** 147 -9 **Goal Difference** -50

# Youth National Team Engagements

- International Fixtures Annual Timeline (Female Youth Teams)
- International Fixtures Annual Timeline (Male Youth Teams)



Affiliated to FIFA, CONCACAF and CFU

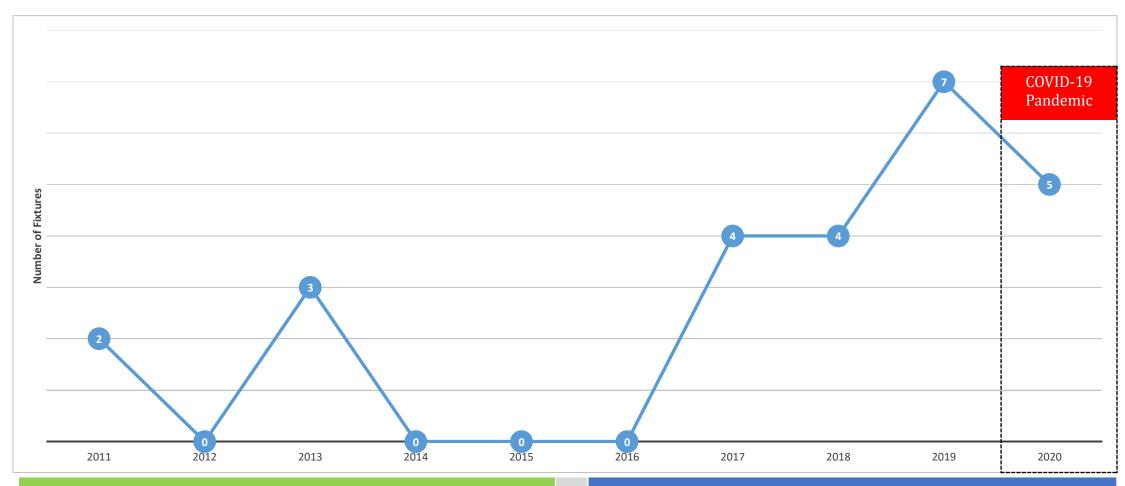
#### Male Youth Teams – Annual Timeline:





Affiliated to FIFA, CONCACAF and CFU

#### Female Youth Teams – Annual Timeline:



Period One: 2011 – 2015

Period Two: 2016 – 2020



# **Annual Breakdown of Data**

Annual Data – Engagement Breakdown

Annual Data - Performance Breakdown

Annual Data - Performance Breakdown (Year by Year)

Annual Data - Performance Breakdown - Goals



Affiliated to FIFA, CONCACAF and CFU

# Annual Data – Engagement Breakdown

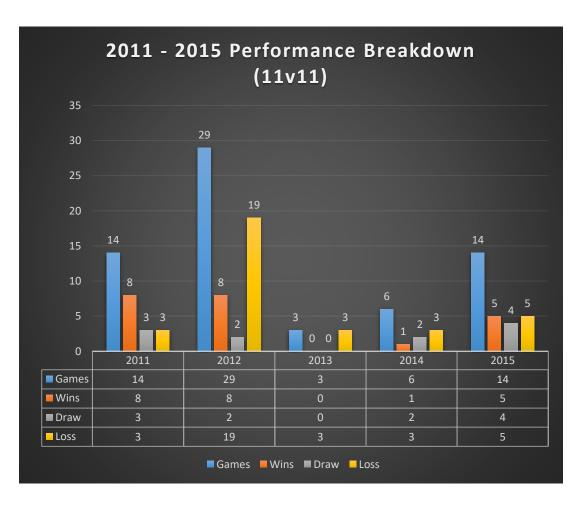
		Perio (	d One: - 2015			
Squad	2011	2012	2013	2014	2015	Match Totals
Golden Jaguars	10	23	0	3	7	43
Youth Teams - Male	2	6	0	3	3	14
Beach Soccer	0	0	0	0	0	0
Lady Jaguars	0	0	0	0	4	4
Youth Teams - Female	2	0	3	0	0	5
<b>Total Matches</b>	14	29	3	6	14	66

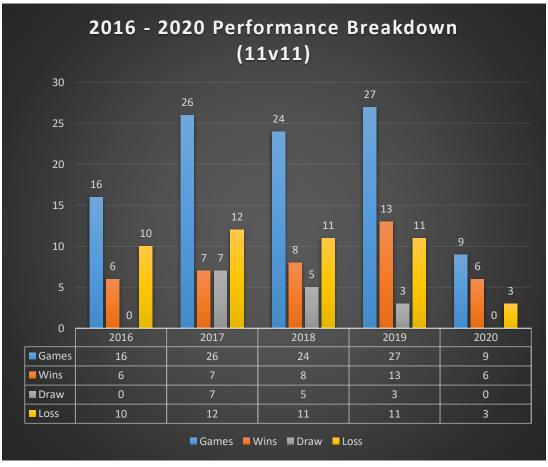
	Squad         2016         2017         2018         2019         2020         Totals           olden Jaguars         7         4         6         13         0         30           outh Teams - Male         6         18         8         7         4         43														
Squad	2016	2017	2018	2019	2020	Match Totals									
Golden Jaguars	7	4	6	13	0	30									
Youth Teams - Male	6	18	8	7	4	43									
Beach Soccer	0	8	0	6	0	14									
Lady Jaguars	3	0	6	0	0	9									
Youth Teams - Female	0	4	4	7	5	20									
<b>Total Matches</b>	16	34	24	33	9	116									



Affiliated to FIFA, CONCACAF and CFU

#### Annual Data - Performance Breakdown

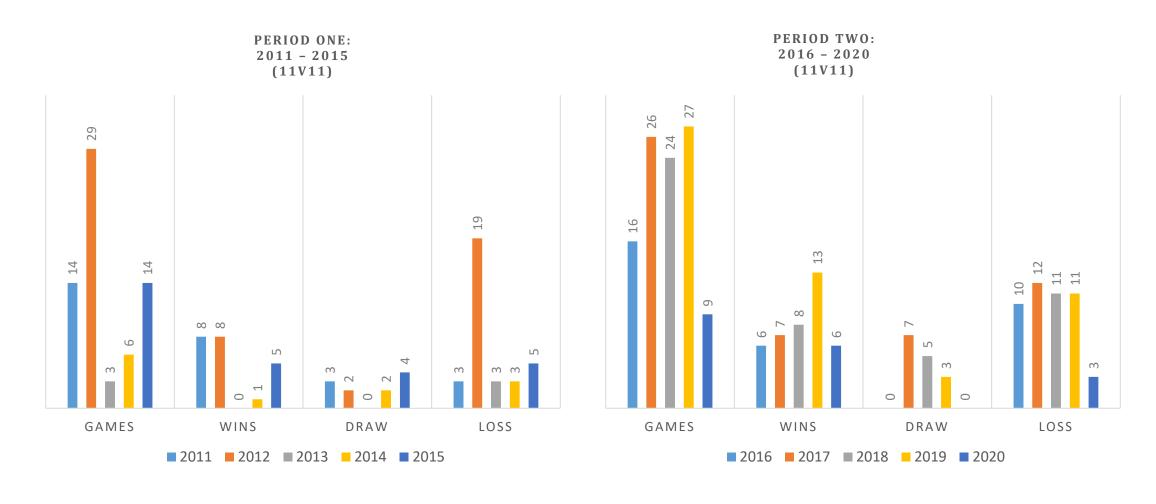






Affiliated to FIFA, CONCACAF and CFU

### Annual Data - Performance Breakdown





Affiliated to FIFA, CONCACAF and CFU

# Annual Data – Performance Breakdown (Year by Year)

		20	eriod On )11 -201 (11v11)			
	2011	2012	2013	2014	2015	TOTAL
Games	14	29	3	6	14	66
Wins	8	8	0	1	5	22
Draw	3	2	0	2	4	11
Loss	3	19	3	3	5	33
Goals For	19	43	0	4	31	97
Goals Against	12	64	40	10	21	147
Goal Difference	7	-21	-40	-6	10	-50

		20	eriod Tw )16 -202 (11v11)			
	2016	2017	2018	2019	2020	TOTAL
Games	16	26	24	27	9	102
Wins	6	7	8	13	6	40
Draw	0	7	5	3	0	15
Loss	10	12	11	11	3	47
Goals For	29	29	52	47	18	175
Goals Against	42	34	49	50	9	184
Goal Difference	-13	-5	3	-3	9	-9

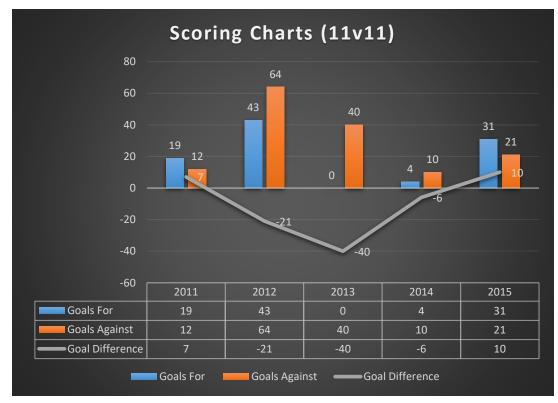


Affiliated to FIFA, CONCACAF and CFU

#### Annual Data - Performance - Goals

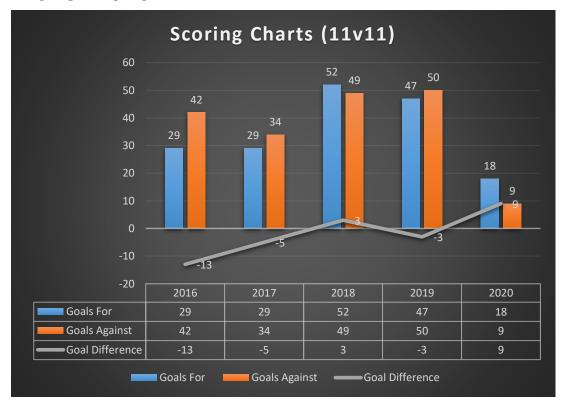
**Period One:** 

2011 - 2015



**Period Two:** 

2016 - 2020





Affiliated to FIFA, CONCACAF and CFU

#### Beach Soccer

BEACH SO	OCCER - NATION ENGAGEMENTS	AL TEAM
	2011-2015	2016-2020
Games	0	14
Wins	0	4
Draw	0	1
Loss	0	9
<b>Goals For</b>	0	39
<b>Goals Against</b>	0	73
<b>Goal Difference</b>	0	-34
Win Percentage	0%	29%

#### **Major Achievements:**

2017

- First ever appearance in Concacaf Beach Soccer Championships
- Finished 3<sup>rd</sup> in Group D (1 Win, 2 Defeats = 3 points) Final Ranking 12<sup>th</sup> Place
- <a href="https://www.concacaf.com/en/beach-soccer/article/guyana-looks-to-make-history-at-cbsc">https://www.concacaf.com/en/beach-soccer/article/guyana-looks-to-make-history-at-cbsc</a>

2017

• Jamal Haynes won the Scotiabank Young Player Award at the 2017 CONCACAF Beach Soccer Championships.

2019

- Concacaf Beach Soccer Championships
- Finished 3<sup>rd</sup> in Group D (1 Win, 2 Defeats = 3 points)



# **Appendix Data Sheets**

**National Team Squad Annual Breakdowns** 



Affiliated to FIFA, CONCACAF and CFU

# National Team Squad Annual Breakdown

Period One: 2011 - 2015

Category			2	2011					2	012					20	13					20	014					20	)15		
	Games	Win	Draw	Loss	Goals For	Goals Against	Games	Win	Draw	Loss	Goals For	Goals Against	Games	Win	Draw	Loss	Goals For	Goals Against	Games	Win	Draw	Loss	Goals For	Goals Against	Games	Win	Draw	Loss	Goals For	Goals Against
SMNT	10	7	2	1	16	9	23	6	2	15	25	53	0	0	0	0	0	0	3	0	1	2	0	4	7	2	3	2	13	14
U23 Men	2	0	0	2	0	2	0	0	0	0	0	0	0	0	0	0	0	0	0	0	0	0	0	0	3	1	0	2	7	4
U20 Men	0	0	0	0	0	0	3	1	0	2	4	6	0	0	0	0	0	0	0	0	0	0	0	0	0	0	0	0	0	0
U18 Boys (IGG)	0	0	0	0	0	0	0	0	0	0	0	0	0	0	0	0	0	0	0	0	0	0	0	0	0	0	0	0	0	0
U17 Boys	0	0	0	0	0	0	3	1	0	2	14	5	0	0	0	0	0	0	3	1	1	1	4	6	0	0	0	0	0	0
U15 Boys	0	0	0	0	0	0	0	0	0	0	0	0	0	0	0	0	0	0	0	0	0	0	0	0	0	0	0	0	0	0
U14 Boys	0	0	0	0	0	0	0	0	0	0	0	0	0	0	0	0	0	0	0	0	0	0	0	0	0	0	0	0	0	0
Beach Soccer - Men	0	0	0	0	0	0	0	0	0	0	0	0	0	0	0	0	0	0	0	0	0	0	0	0	0	0	0	0	0	0
SWNT	0	0	0	0	0	0	0	0	0	0	0	0	0	0	0	0	0	0	0	0	0	0	0	0	4	2	1	1	11	3
U23 Women	0	0	0	0	0	0	0	0	0	0	0	0	0	0	0	0	0	0	0	0	0	0	0	0	0	0	0	0	0	0
U20 Women	0	0	0	0	0	0	0	0	0	0	0	0	0	0	0	0	0	0	0	0	0	0	0	0	0	0	0	0	0	0
u18 Girls (IGG)	0	0	0	0	0	0	0	0	0	0	0	0	0	0	0	0	0	0	0	0	0	0	0	0	0	0	0	0	0	0
U17 Women	2	1	1	0	3	1	0	0	0	0	0	0	3	0	0	3	0	40	0	0	0	0	0	0	0	0	0	0	0	0
U15 Girls	0	0	0	0	0	0	0	0	0	0	0	0	0	0	0	0	0	0	0	0	0	0	0	0	0	0	0	0	0	0
U14 Girls	0	0	0	0	0	0	0	0	0	0	0	0	0	0	0	0	0	0	0	0	0	0	0	0	0	0	0	0	0	0
TOTALS:	14	8	3	3	19	12	29	8	2	19	43	64	3	0	0	3	0	40	6	1	2	3	4	10	14	5	4	5	31	21

Period Two: 2016 - 2020

Category			2	016					20	17					20	18					20	019					2	020		
	Games	Win	Draw	Loss	Goals For	Goals Against	Games	Win	Draw	Loss	Goals For	Goals Against	Games	Win	Draw	Loss	Goals For	Goals Against	Games	Win	Draw	Loss	Goals For	Goals Against	Games	Win	Draw	Loss	Goals For	Goals Against
SMNT	7	4	0	3	23	12	4	0	2	2	2	4	6	2	1	3	15	9	13	4	2	7	19	27	0	0	0	0	0	0
U23 Men	0	0	0	0	0	0	0	0	0	0	0	0	0	0	0	0	0	0	0	0	0	0	0	0	0	0	0	0	0	0
U20 Men	0	0	0	0	0	0	0	0	0	0	0	0	4	1	0	3	7	11	0	0	0	0	0	0	4	3	0	1	11	1
U18 Boys (IGG)	0	0	0	0	0	0	2	0	1	1	1	2	0	0	0	0	0	0	0	0	0	0	0	0	0	0	0	0	0	0
U17 Boys	3	1	0	2	2	7	3	1	0	2	4	4	0	0	0	0	0	0	3	0	0	3	0	13	0	0	0	0	0	0
U15 Boys	3	0	0	3	1	12	13	6	4	3	20	7	0	0	0	0	0	0	4	2	1	1	8	5	0	0	0	0	0	0
U14 Boys	0	0	0	0	0	0	0	0	0	0	0	0	4	2	0	2	9	14	0	0	0	0	0	0	0	0	0	0	0	0
Beach Soccer - Men	0	0	0	0	0	0	8	3	0	5	23	33	0	0	0	0	0	0	6	1	1	4	16	40	0	0	0	0	0	0
SWNT	3	1	0	2	3	11	0	0	0	0	0	0	6	1	4	1	11	8	0	0	0	0	0	0	0	0	0	0	0	0
U23 Women	0	0	0	0	0	0	0	0	0	0	0	0	0	0	0	0	0	0	0	0	0	0	0	0	0	0	0	0	0	0
U20 Women	0	0	0	0	0	0	0	0	0	0	0	0	0	0	0	0	0	0	4	4	0	0	9	1	5	3	0	2	7	8
U18 Girls (IGG)	0	0	0	0	0	0	2	0	0	2	1	4	0	0	0	0	0	0	0	0	0	0	0	0	0	0	0	0	0	0
U17 Women	0	0	0	0	0	0	2	0	0	2	1	13	0	0	0	0	0	0	3	3	0	0	11	4	0	0	0	0	0	0
U15 Girls	0	0	0	0	0	0	0	0	0	0	0	0	4	2	0	2	10	7	0	0	0	0	0	0	0	0	0	0	0	0
U14 Girls	0	0	0	0	0	0	0	0	0	0	0	0	0	0	0	0	0	0	0	0	0	0	0	0	0	0	0	0	0	0
TOTALS:	16	6	0	10	29	42	34	10	7	17	52	67	24	8	5	11	52	49	33	14	4	15	63	90	9	6	0	3	18	9



Affiliated to FIFA, CONCACAF and CFU

# Annual Breakdown - Category

Period One: 2011 - 2015

Category				2011						2012					2	013					2	2014						2015		
	Games	Win	Draw	Loss	Goals For	Goals Against	Games	Win	Draw	Loss	Goals For	Goals Against	Games	Win	Draw	Loss	Goals For	Goals Against	Games	Win	Draw	Loss		Goals Against	Games	Win	Draw	Loss		Goals Against
Golden Jaguars	10	7	2	1	16	9	23	6	2	15	25	53	0	0	0	0	0	0	3	0	1	2	0	4	7	2	3	2	13	14
Lady Jaguars	0	0	0	0	0	0	0	0	0	0	0	0	0	0	0	0	0	0	0	0	0	0	0	0	4	2	1	1	11	3
Youth Team - Boys	2	0	0	2	0	2	6	2	0	4	18	11	0	0	0	0	0	0	3	1	1	1	4	6	3	1	0	2	7	4
Youth Team - Girls	2	1	1	0	3	1	0	0	0	0	0	0	3	0	0	3	0	40	0	0	0	0	0	0	0	0	0	0	0	0
Beach Soccer - Men	0	0	0	0	0	0	0	0	0	0	0	0	0	0	0	0	0	0	0	0	0	0	0	0	0	0	0	0	0	0
TOTALS:	14	8	3	3	19	12	29	8	2	19	43	64	3	0	0	3	0	40	6	1	2	3	4	10	14	5	4	5	31	21

Period Two: 2016 - 2020

Category	2016						2017						2018						2019						2020					
					Goals	Goals					Goals For	Goals					Goals	Goals					Goals	Goals					Goals	Goals
	Games	Win	Draw	Loss	For	Against	Games	Win	Draw	Loss	Goals For	Against	Games	Win	Draw	Loss	For	Against	Games	Win	Draw	Loss	For	Against	Games	Win	Draw	Loss	For	Against
Golden Jaguars	7	4	0	3	23	12	4	0	2	2	2	4	6	2	1	3	15	9	13	4	2	7	19	27	0	0	0	0	0	0
Lady Jaguars	3	1	0	2	3	10	0	0	0	0	0	0	6	1	4	1	11	8	0	0	0	0	0	0	0	0	0	0	0	0
Youth Team - Boys	6	1	0	5	3	19	18	7	5	6	25	13	8	3	0	5	16	25	7	2	1	4	8	18	4	3	0	1	11	1
Youth Team - Girls	0	0	0	0	0	0	4	0	0	4	2	17	4	2	0	2	10	7	7	7	0	0	20	5	5	3	0	2	7	8
Beach Soccer - Men	0	0	0	0	0	0	8	3	0	5	23	33	0	0	0	0	0	0	6	1	1	4	16	40	0	0	0	0	0	0
TOTALS:	16	6	0	10	29	41	34	10	7	17	52	67	24	8	5	11	52	49	33	14	4	15	63	90	9	6	0	3	18	9

MISSION: GUYANA QUALIFYING FOR 2026 FIFA WORLD CUP

